



B0530W

Features

- Low Forward Voltage Drop
- Guard Ring Die Construction for Transient Protection
- High Conductance
- Lead, Halogen and Antimony Free, RoHS Compliant "Green" Device (Notes 3 and 4)

Mechanical Data

- Case: SOD-123
- Case Material: Molded Plastic. UL Flammability Classification Rating 94V-0
- Moisture Sensitivity: Level 1 per J-STD-020D
- Lead Free Plating (Matte Tin Finish annealed over Alloy 42 leadframe) Solderable per MIL-STD-202, Method 208
- Polarity: Cathode Band
- Marking Information: See Page 3
- Ordering Information: See Page 3
- Weight: 0.01 grams (approximate)



Top View

Maximum Ratings $@T_A = 25^{\circ}C$ unless otherwise specified

Single phase, half wave, 60Hz, resistive or inductive load. For capacitance load, derate current by 20%.

Characteristic	Symbol	Value	Unit	
Peak Repetitive Reverse Voltage Working Peak Reverse Voltage DC Blocking Voltage		V _{RRM} V _{RWM} V _R	30	V
RMS Reverse Voltage		V _{R(RMS)}	21	V
Average Rectified Output Current	@ T _L = 100°C	lo	0.5	A
Non-Repetitive Peak Forward Surge Current 8.3ms Single Half Sine-Wave Superimposed on Rated Load		I _{FSM}	5.5	А

Thermal Characteristics

Characteristic	Symbol	Value	Unit
Power Dissipation (Note 1)	PD	410	mW
Typical Thermal Resistance Junction to Ambient (Note 1)	$R_{ ext{ heta}JA}$	244	°C/W
Operating and Storage Temperature Range	T _{J,} T _{STG}	-65 to +125	°C

Electrical Characteristics $@T_A = 25^{\circ}C$ unless otherwise specified

Characteristic	Symbol	Value	Unit	Test Conditions
Minimum Reverse Breakdown Voltage (Note 2)	V _{(BR)R}	30	V	I _R = 130μA
Maximum Forward Voltage Drop	V _{FM}	0.375 0.430	V	$I_F = 0.1A, T_J = 25^{\circ}C$ $I_F = 0.5A, T_J = 25^{\circ}C$
Maximum Leakage Current (Note 2)	I _{RM}	20 130	μΑ	V _R = 15V, T _J = 25°C V _R = 30V, T _J = 25°C
Total Capacitance	Ст	170	pF	$f = 1MHz, V_R = 0V DC$

1. Device mounted on FR-4 PC board, 2"x2", 2 oz. Copper, single sided, Cathode pad dimensions 0.75"x1.0", Anode pad dimensions 0.25"x1.0".

3. No purposefully added lead. Halogen and Antimony Free.

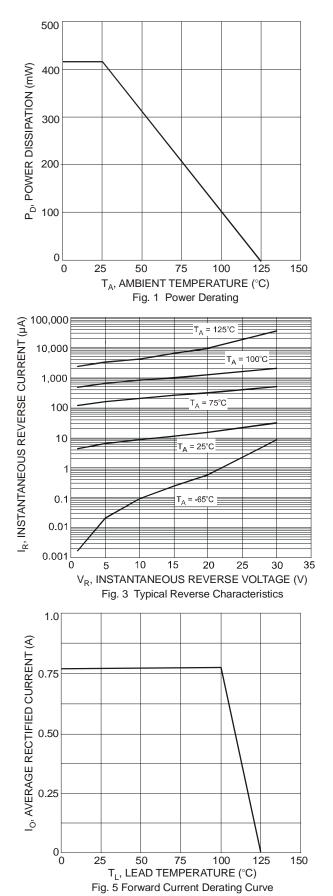
 Product manufactured with Data Code V9 (week 33, 2008) and newer are built with Green Molding Compound. Product manufactured prior to Date Code V9 are built with Non-Green Molding Compound and may contain Halogens or Sb₂O₃ Fire Retardants.

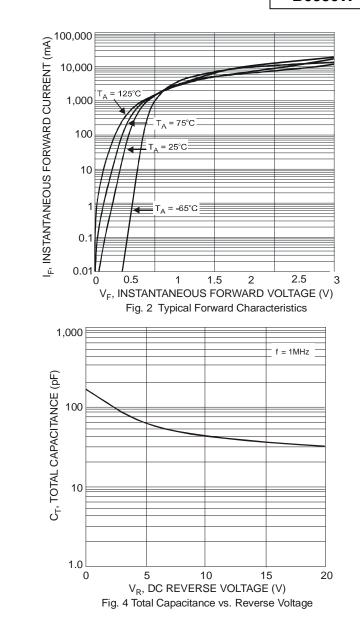
Notes:

^{2.} Pulse Test: Pulse width = $300\mu s$, Duty Cycle $\leq 2\%$.



B0530W








B0530W

Ordering Information (Note 5)

Part Number	Case	Packaging
B0530W-7-F	SOD-123	3000/Tape & Reel

Notes: 5. For packaging details, go to our website at http://www.diodes.com/datasheets/ap02007.pdf.

Marking Information

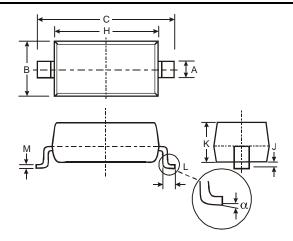


SE = Product Type Marking Code YM = Date Code Marking Y = Year (ex: N = 2002) M = Month (ex: 9 = September)

Date Code Key

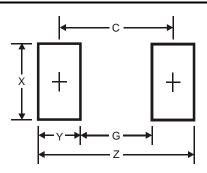
Year	1998	1999	2000	2001	2002	2003	2004	2005	2006	2007	2008	2009	2010	2011	2012
Code	J	К	L	М	Ν	Р	R	s	Т	U	V	W	Х	Y	Z
Month	Jan	Fe	b	Mar	Apr	Мау	Ju	n	Jul	Aug	Sep	Oc	t I	Nov	Dec
Code	1	2		3	4	5	6		7	8	9	0		Ν	D

Package Outline Dimensions



SOD-123							
Dim	Dim Min Max						
Α	0.55	Тур					
В	1.40	1.70					
С	3.55	3.85					
Н	2.55 2.85						
J	0.00 0.10						
Κ	1.00 1.35						
L	0.25 0.40						
М	0.10 0.15						
α	0	8°					
All Dir	nensions	s in mm					

Suggested Pad Layout



Dimensions	Value (in mm)
Z	4.9
G	2.5
Х	0.7
Y	1.2
C	3.7

IMPORTANT NOTICE

Diodes Incorporated and its subsidiaries reserve the right to make modifications, enhancements, improvements, corrections or other changes without further notice to any product herein. Diodes Incorporated does not assume any liability arising out of the application or use of any product described herein; neither does it convey any license under its patent rights, nor the rights of others. The user of products in such applications shall assume all risks of such use and will agree to hold Diodes Incorporated and all the companies whose products are represented on our website, harmless against all damages.

LIFE SUPPORT

Diodes Incorporated products are not authorized for use as critical components in life support devices or systems without the expressed written approval of the President of Diodes Incorporated.