**TOYOLED ELECTRONICS LIMITED** 



 Unit 10-11, 19/F, Metro Loft, 38 Kwai Hei Street, Kwai Chung, N.T., Hong Kong

 Tel : (852) 2540 7288
 Fax : (852) 2517 1797

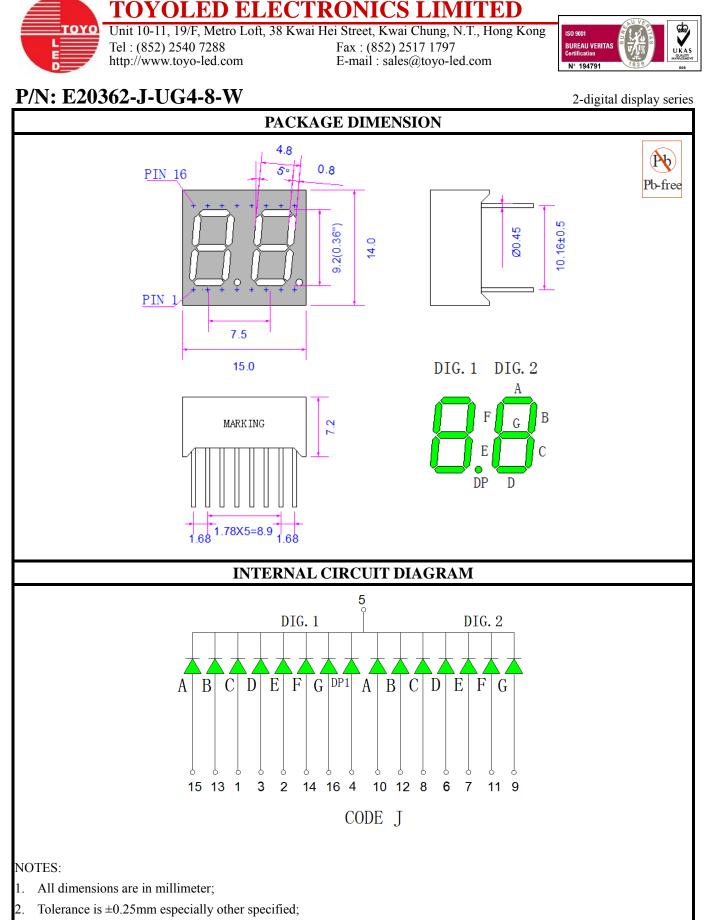
 http://www.toyo-led.com
 E-mail : sales@toyo-led.com



P/N: E20362-J-UG4-8-W

2-digital display series

# SPECIFICATION FOR **CUSTOMER APPROVAL** P/N: E20362-J-UG4-8-W January 15, 2020 DATE PREPARED BY CONFIRMED BY · PLEASE CONFIRM & SIGN BACK THIS SHEET TO US **CUSTOMER: APPROVAL BY:** (COMPANY CHOP) (SIGNATURE)



- 3. Pin length, housing color, marking no & circuit diagram can be customized;
- 4. Specifications are subject to change without notice.
- 5. Not exceed 1% of the length deformation of the product

# **TOYOLED ELECTRONICS LIMITED**



Tel: (852) 2540 7288 http://www.toyo-led.com

Unit 10-11, 19/F, Metro Loft, 38 Kwai Hei Street, Kwai Chung, N.T., Hong Kong Fax : (852) 2517 1797 E-mail : sales@toyo-led.com



2-digital display series

# P/N: E20362-J-UG4-8-W

## **CHARACTERS**

#### Chip Material: AlGaInP Yellow Green LED Chip

#### ABSOLUTE MAXIMUM RATINGS (Ta = 25°C)

PARAMETER	SYMBOL	MAXIMUM RATING	UNIT	
Power Dissipation	PD 78		mW	
Peak Forward Current (1/10 Duty Cycle, 0.1 ms Pulse Width)	Ipeak	90	mA	
DC Forward Current	IF	30	mA	
Reverse Voltage	VR	5	V	
Electrostatic discharge	ESD	1000	V	
Operating Temperature Range	Topr / Tstg	-40°C to +85°C		
Storage Temperature Range	Topr / Istg	-40°C to +100°C		

#### ELECTRICAL OPTICAL CHARACTER AND CURVES (Ta = 25°C)

PARAMETER	SYMBOL	MIN	ТҮР	MAX	UNIT	TEST CONDITION (Per Chip)
Forward Voltage	$\mathbf{V}_{\mathrm{F}}$	-	2.10	2.60	V	IF =20mA
Luminous Intensity	Iv	25.0	35.0	-	mcd	I <sub>F</sub> =20mA
Peak Emission Wavelength	λp	-	573	-	nm	I <sub>F</sub> =20mA
Dominant Emission Wavelength	λd	-	572	-	nm	I <sub>F</sub> =20mA
Spectral Line Half-Width	Δλ	-	20	-	nm	I <sub>F</sub> =20mA
Reverse Current	Ir	-	-	10	uA	$V_R = 5V$

Note:

- 1. Luminous intensity tolerance is  $\pm 15\%$ ;
- 2. Dominant Emission Wavelength tolerance is ±1nm.

#### YOLED ELECTRONI SLI ΈD Unit 10-11, 19/F, Metro Loft, 38 Kwai Hei Street, Kwai Chung, N.T., Hong Kong ΓΟΥΟ Tel: (852) 2540 7288 Fax : (852) 2517 1797

http://www.toyo-led.com

E-mail : sales@toyo-led.com



## P/N: E20362-J-UG4-8-W

## **Typical Electro-Optical Characteristic Curve:**

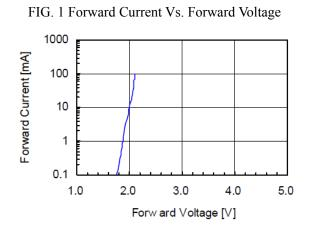


FIG. 3 Forward Voltage Vs. Temperature

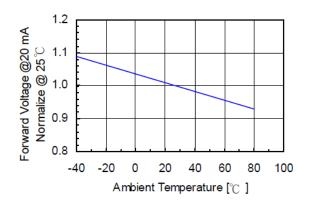
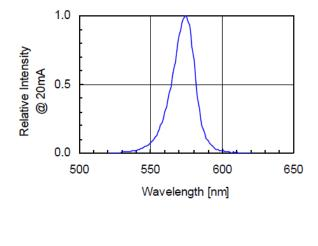


FIG. 5 Relative Intensity Vs. Wavelength



2-digital display series

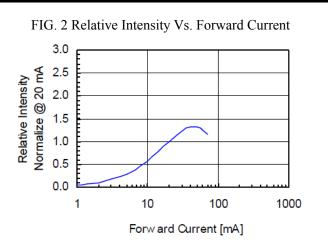
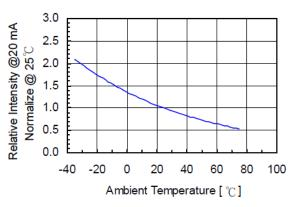
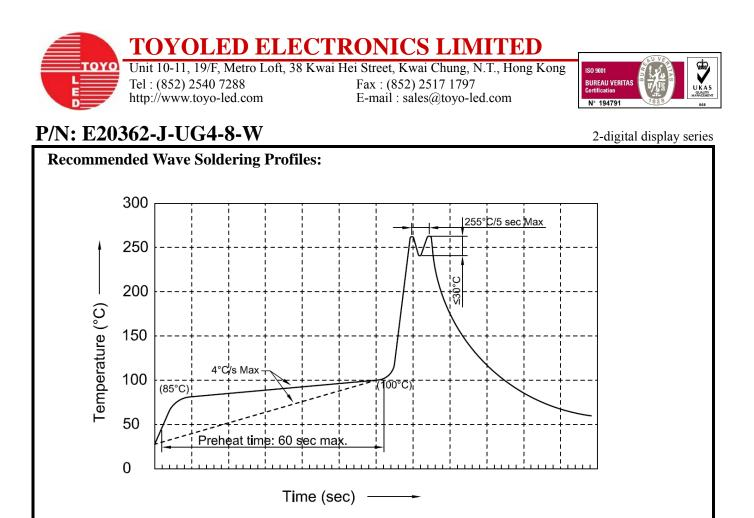


FIG. 4 Relative Intensity Vs. Temperature





Notes:

- 1. Recommend pre-heat temperature of  $105^{\circ}$ C or less (as measured with a thermocouple attached to the LED pins) prior to immersion in the solder wave with a maximum solder bath temperature of  $260^{\circ}$ C.
- 2. Peak wave soldering temperature between  $245-255^{\circ}$ °C for 3 sec (5 sec max).
- B. Do not apply stress to the epoxy resin while the temperature is above  $85^{\circ}$ C.
- Fixtures should not apply stress on the component when mounting and soldering process.

More than one wave soldering is not allowed.

# **FOYOLED ELECTRONICS LIMITED**

 Unit 10-11, 19/F, Metro Loft, 38 Kwai Hei Street, Kwai Chung, N.T., Hong Kong

 Tel : (852) 2540 7288
 Fax : (852) 2517 1797

 http://www.toyo-led.com
 E-mail : sales@toyo-led.com



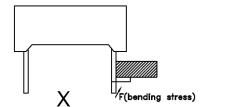
# P/N: E20362-J-UG4-8-W

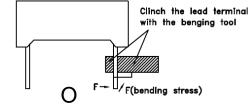
#### 2-digital display series

#### Lead Forming

ΓΟΥΟ

Bend the component leads by hand without proper tools is not allowed. The leads should be bent by clinching the upper part of the lead firmly such that the bending force is not exerted on the plastic body.



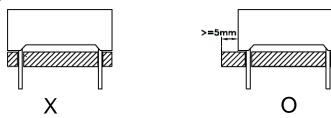


#### Installation

- 1. Do not apply stress to the lead terminals.
- 2. When inserting for assembly, ensure the terminal pitch matches the substrate board's hole pitch to prevent spreading or pinching the lead terminals.



1. The component shall be placed at least 5mm from edge of PCB to avoid damage caused excessive heat during wave soldering.



#### Storage

- 1. The LEDs should be stored at temp.≤ 30°C &RH. ≤70% after being shipped from TOYO and the storage life limits are 3 months. If the LEDs are stored for 3 months or more, they can be stored for a year in a sealed container with a nitrogen atmosphere and absorbent material.
- 2 .Please avoid rapid transitions in ambient temperature, especially in high humidity environments where condensation can occur.

#### Soldering General Notes

- 1. Through-hole displays are incompatible with reflow soldering.
- 2. If components will undergo multiple soldering processes where the components may be subjected to intense heat, please check with TOYO for compatibility.

#### Cleaning

- 1. Mild "no-clean" fluxes are recommended for use in soldering.
- 2. If cleaning is required, TOYO recommends to wash components enclosure with water only. Do not use organic solvents for cleaning, because they may damage the plastic parts. And the devices should not be washed for more than one minute.

# VOLED ELECTRONIC

Unit 10-11, 19/F, Metro Loft, 38 Kwai Hei Street, Kwai Chung, N.T., Hong Kong Fax : (852) 2517 1797 E-mail : sales@toyo-led.com



2-digital display series

# **P/N: E20362-J-UG4-8-W**

Tel: (852) 2540 7288

http://www.toyo-led.com

#### **PACKING & LABEL SPECIFICATIONS**

#### **Electrostatic Discharge(ESD)**

TOYO

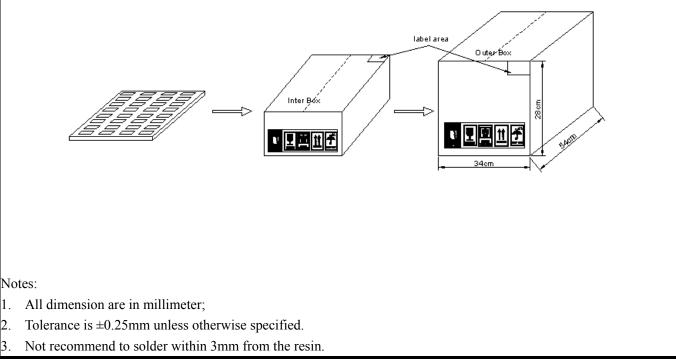
- 1. LEDs can be damaged by electrostatic discharge or surge current (EOS).
- 2. An ESD wrist strap, ESD shoe strap or antistatic gloves must be worn whenever handling LEDs.
- 3. Grounded properly must be applied for all devices, equipment and machinery.
- 4. Use ion blower to neutralize the static charge which might have built up on surface of the LEDs plastic lens as a result of friction between LEDs during storage and handing.

#### Other

1.

2.

- 1 Above specification may be changed without notice. TOYO will reserve authority on material change for above specification.
- 2 When using this product, please abserve the absolute maximum ratings and the instructions for using outlined in these specification sheets. TOYO assumes no responsibility for any damage resulting from use of the product which does not comply with the absolute maximum ratings and the instructions included in these specification sheets.
- 3 These specification sheets include materials protected under copyright of TOYO LED ELECTRONICS LIMITED. Please don't reproduce cause by anyone to reproduce them without TOYO's consent.



# **TOYOLED ELECTRONICS LIMITED**

Unit 10-11, 19/F, Metro Loft, 38 Kwai Hei Street, Kwai Chung, N.T., Hong Kong Fax : (852) 2517 1797 E-mail : sales@toyo-led.com



2-digital display series

# P/N: E20362-J-UG4-8-W

Tel : (852) 2540 7288 http://www.toyo-led.com

τογο

### **REVISION HISTORY**

REVISION CONTENTS	VERSION
Initial release	А